
CATHERYNNE M. VALENTE

New York Times Bestselling Author of the Fantastic

Catherynne M. Valente is an award-winning and New York Times bestselling author of fantasy and science fiction novels, short stories, and poetry. She lives on a small island off the coast of Maine with her husband, two dogs, one enormous friendly cat and one less enormous, less friendly one, six chickens, a red accordion, a roomful of yarn, a spinning wheel with ulterior motives, a cupboard of jam and pickles, a bookshelf full of of folktales, an industrial torch, and an Oxford English Dictionary. She has written over a dozen works of fiction and poetry, including *Palimpsest*, *The Orphan's Tales* series, *Deathless*, and the crowdfunded phenomenon The Girl Who Circumnavigated Fairyland in a Ship of Her Own Making. In 2010, The Girl Who Circumnavigated Fairyland in a Ship of Her Own Making became the first self-published work to win a major literary award, winning the Andre Norton Award for YA literature. CMV is also the winner of the Tiptree, Mythopoeic, Rhysling, Lambda, Locus and Hugo awards. For interviews or appearances, contact her assistant Alison Mulholland at thisismypersonalassistant@gmail.com.



CATHERYNNE M. VALENTE AND FEIWEL & FRIENDS PRESENT




The Girl Who Raced Fairyland All the Way Home

By Catherynne M. Valente and illustrated by Ana Juan.

Publisher: Feiwel & Friends Age Range: 10 and up Hardback: 320 pages ISBN: 978-1250023513

Synopsis: This final book in the New York Times-bestselling Fairyland series finds September accidentally crowned the Queen of Fairyland. But there are others who believe they have a fair and good claim on the throne, so there is a Royal Race—whoever wins will seize the crown. Along the way, beloved characters including the Wyverary, A-Through-L, the boy Saturday, the changelings Hawthorn and Tamburlaine, the wombat Blunderbuss, and the gramophone Scratch are caught up in the madness. And September's parents have crossed the universe to find their daughter. Who will win? What will become of September, Saturday, and A-Through-L? The answers will surprise you, and are as bewitching and bedazzling as fans of this series by Catherynne M. Valente have come to expect.

AVAILABLE MARCH 1, 2016, WHEREVER BOOKS ARE SOLD.







What People Are Saying about the Fairyland Series

"One of the most EXTRAORDINARY works of fantasy, for adults or children, published so far this century."


Time magazine


stronghearted addition to the ranks of bold, adventurous girls. Valente's subversive storytelling is sheer MAGIC." Tamora Pierce, author of The Immortals series

"September is a CLEVER, fun,

"A GLORIOUS balancing act between modernism and the Victorian Fairy Tale, done with HEART and wisdom." Neil Gaiman, Newbery Award—winning author of *The Graveyard Book* "A MAD, toothsome romp of a fairy tale full of oddments, whimsy, and JOY." Holly Black, author of *Zombies vs. Unicorns* and The Spiderwick Chronicles

"Like September, readers may leave their HEARTS in Fairyland." Kirkus Reviews





Talk about September's adventures on social media using #LastFairyland!

WWW.CATHERYNNEMVALENTE.COM

Would you like a Fairyland bookmark? Here's how to make your own!

WHAT YOU WILL NEED

adult person printer scissors glue stick colored paper (card stock is best)

OPTIONAL EXTRAS

colorful yarn or embroidery floss single hole punch

colored pencils or markers laminating machine

THE BOOKMARK DESIGNS

The Girl Who Gircumnavigated Fairyland

Gatherynne M. Valente

"My father was

a Library.

So properly speaking,

I am a Lyvern, or. .

a Libern?

A Wyverary?

I am still trying to find the best term."

A-Through-L



March 1, 2016

The race begins!




Let our guides

Catherynne M. Valente & Ana Juan

answer the question:

Who will rule Fairyland?



DIRECTIONS

Step 1

Print out the page with the bookmark designs.

Color is great, but black and white is okay too! You can choose to color the designs in yourself with colored pencils or markers.

Step 2

Carefully cut out the bookmark using the dotted line as a guide. *Make sure you have an adult to supervise you for Safe Scissor Technique!*

Step 3

If your printer only printed in black and white, you might want to color your bookmark now. Colored pencils or fine-tipped markers work great! If your bookmark is printed in color or you're just happy with black and white, go to Step 4.

Step 4

Make a colored backing for your bookmark with the colored paper. *Card stock is the best, but construction paper can work too!*

Carefully cut out a rectangle from the colored paper that is a little bigger than the bookmark. Have an adult help measure out the bigger rectangle and draw a line for you to cut if you need to!

Step 5

With the glue stick, glue your bookmark to the colored paper so your bookmark has a colorful border.

Step 6

If you would like to add a tassel to your bookmark, use a single hole punch to make a hole in the top center of your bookmark.

Then simply use the hole to tie on colorful yarn or embroidery floss. Use any colors you like, but we think Wyvern Red would be great for the first one!

Enjoy your new bookmark! It will always keep a place for you in September's adventures in Fairyland...

Note for adults: If you'd like to make the bookmarks last longer, laminate them after the bookmark has been applied to the color backing, but before you install any tassels. Optionally, of course, you can laminate them without applying to a backing at all.

Credit: the second bookmark design uses a crown design by Freepik of Flaticon.com.